



Elevation G







The Cypress 4 Bed/ 3 Bath 2 Car Side Entry Garage on Crawl Foundation

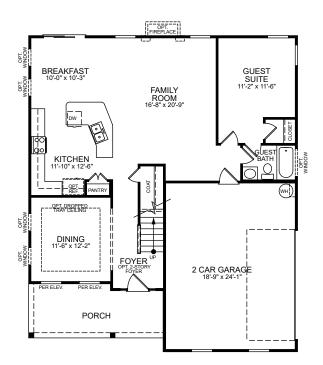


Eastwood Homes continuously strives to improve our product; therefore, we reserve the right to change, modify, or revise architectural details and designs without notice. Our brochures and images are for illustration only, are not drawn to scale, and may include optional features that vary by community. Room dimensions are approximate. Please see contract for additional details. 7208 Cypress 04/2024



The Cypress • First Floor Plan

The Cypress • Second Floor Plan

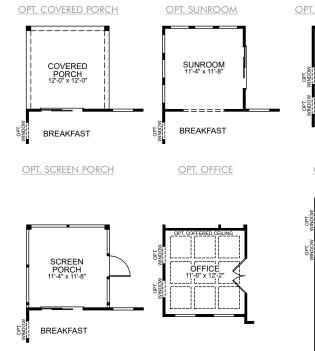


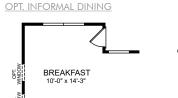


Second Floor Options OPT. BEDROOM 4 WITH OPEN FOYER OPT. LOFT WITH OPEN FOYER OPT. BEDROOM 4 BATH 2 Ē LINEN CLOSET LINEN 4 LOFT 11'-5" x 12'-8" BEDROOM 4 11'-6" x 12'-8" BEDROOM 4 11'-6" x 12'-8" OPEN TO FOYER BELOW OPEN TO FOYER BELOW PER ELEV PER ELE DED ELEV PER ELEV PER ELEV DED EI EI <u>OPT. LUXURY</u> <u>PRIMARY BATH</u> OPT. LUXURY SHOWER AT PRIMARY BATH <u>opt. sitting</u> OPT. DROPPED TRAY CEILING SITTING 10'-10" x 13'-6" SEAT 거토 PRIMARY PRIMA BATH BEDROOM 13'-0" x 17'-2" RATH wid wic $\supset \bigcirc$ OPT. BEDROOM 4 WITH THIRD FLOOR OPT. 5 PC PRIMARY BATH OPT. LOFT WITH THIRD FLOOR CLOSE



First Floor Options





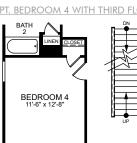
OPT. REAR FIREPLACE



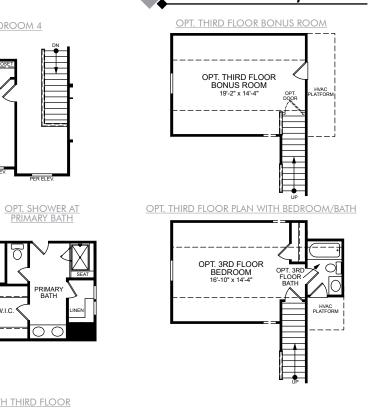
OPT. KITCHEN ISLAND







PER ELEN



• Third Floor Options

